TW354(48") & TW504 (51") Combi Vibe Roller

High Frequency vibe drum and static (super-flat) pneumatic tires.

How to Prepare and Use Release Agent





Locations of Release Agent and Water Spray Systems



THICK & THIN Release Agent(R.A.)



	R.A. Tank(THICK R.A.)		Water Tank(THIN R.A.)	
	TW354	TW504	TW354	TW504
Tank Capacity	2.6 gal		52.8 gal	81.9 gal
Dilution Rate	1:5~1:10		1:100~1:200	
Release Agent to use	0.25 gal ~ 0.5 gal		0.25 gal ~ 0.5 gal	0.8 gal ~ 0.4 gal

Check liquid level in the tanks




THICK R.A.



Press and hold down green button as you need spraying

Adjust THICK R.A. spray width enough to cover entire tire width



Move machine slowly and apply THICK R.A. around the tire








AUTO: THIN R. A. spray stops automatically at neutral of FNR lever. Approx. 20% of water consumption can be saved.







Auto nor Manual THIN spray mode does not activate THICK R.A.

TIPS

- Use THICK R.A. when making 1st pass in the paving section
- ➢ Do NOT use THICK R.A. and THIN R.A. at the same time.
- Apply THICK R.A. around the tire before resting the machine on the mat.
- ➤Take water(THIN R.A.) from water tank via plastic tube for easy preparation of THICK R.A. Especially, when water truck is away. Ref.P12~14



Easy Preparation of THICK R.A.








Connect a tube Going to the other side



Also, Connect to spray bar valve

Tube size		
D	d	L
1/2"	3 / 4"	6ft
12.7mm	9.5mm	1.8m

Easy Preparation of THICK R.A.



Coming from the other end Through the hole

Storing the tube

Easy Preparation of THICK R.A.









Open the valve Water comes through through by turning on the pump(video)

Machine Specifications

	TW354	TW504
Width	48"	51"
Drum Vibe. Frequency	3,120VPM	
Drum Amplitude(L/H)	0.013"	0.012"/0.016"
Speed(L/H)	0-4.3mph/0-6.2mph	
Drum Thickness	0.5"	0.7"
Rear Tires	4	
Rated Output	24HP	
Liquid Tank Size	2.6 gal	
Water Tanks Size	52.8 gal	81.8 gal

24HP is enough to propel and vibrate only front drum

Thank You



MASTERS OF COMPACTION